JULY 2019

TECH SHEET

PEM® REF/ NUT FOR HARD PANELS

SUBJECT: SELF-CLINCHING NUT FOR USE IN HIGH STRENGTH (HSLA) STEELS



Installs into s700 HSLA sheets up to 950MPa (hardness up to 25HRC) and as thin as 0.8mm. Thread sizes include M6, M8, M10, 1/4-20, 5/16-18, 3/8-16 and 7/16-20.

Hard panel nuts specifically designed to meet the challenges of today's automotive assembly and design:

- Installs into thinner, harder, high strength steel materials
- Allows overall weight reduction for all vehicles
- Addresses environmental / recycle concerns
- Provides lower installed cost
- Allows component standardization

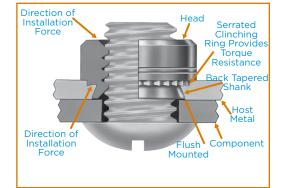
Compare to other thin sheet fastening devices:

- Smaller outer diameter
- Lighter weight
- Flush on reverse side of panel
- Close to edge of panel mounting
- No embossing required
- Hardened nut material provides stronger thread strength
- Can be installed automatically using press or in-die technology









Basics of self-clinching:

- Reduction of loose hardware
- Installed permanently by simple pressing into properly sized mounting hole
- No embossing or secondary operations are necessary
- Panel can be prefinished
- No weld issues or concerns



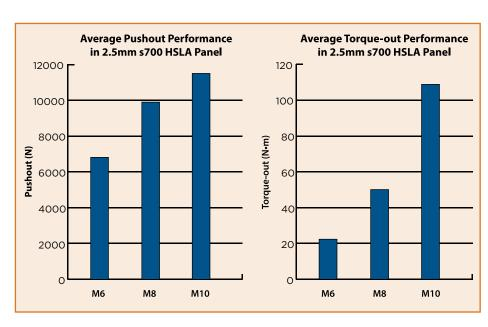
JULY 2019

TECH SHEET

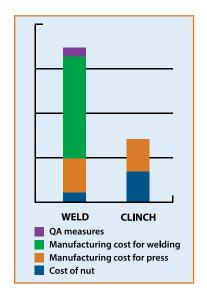
PEM® REF/ NUT FOR HARD PANELS



Performance data for PEM® hard panel self-clinching nut (1)



Process cost saving using in-die installation



(1) This is not a specification. Performance testing of this product in your application is recommended.

PennEngineering manufactures a wide range of autoPEM® parts for the automotive industry

