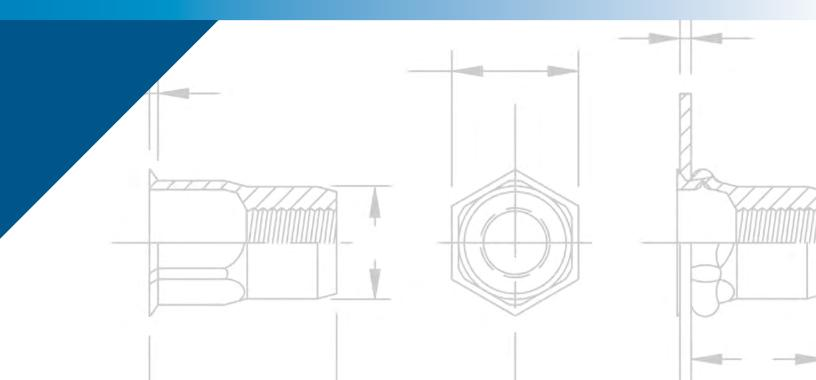


ATLAS® brand blind threaded inserts provide strong and reusable permanent threads in sheet materials where only one side is accessible for hardware installation.





ATLAS® BLIND THREADED INSERTS

PennEngineering develops and manufactures ATLAS® brand blind threaded inserts.


The advantages of ATLAS blind threaded inserts include:

- Fast, easy one-sided installation.
- Strong, permanent threads in thin panels.
- Installs anytime during production, in painted panels, in the field, and repair applications.
- Works in close-to-edge applications.
- Attaches to panels of any hardness.
- Utilizes light, compact, cost-effective installation tooling.
- Can assemble multiple dissimilar materials during installation.

There are three types: SpinTite®, MaxTite®, and Plus+Tite® fasteners. The SpinTite types are used for most applications where strong threads are required for blind applications. They are installed from one side using a spin/spin technique. The clockwise spinning action of the pneumatic tool draws the fastener in, compressing the unthreaded portion of the fastener wall. The bulge that is created presses against the panel creating a clamping force which tightly grips the sheet. In addition to high thread strength and torque-out, these fasteners have minimal inventory requirements since each size can accommodate many grip ranges.

Heavy duty MaxTite types are designed for the most demanding applications. They are installed from one side using a "spin/pull" technique. A hydraulic/pneumatic tool is used to draw the fastener in, creating the bulge and clamping force as described above.


Blind Plus+Tite inserts feature a pre-bulbed slotted body that folds into four petals upon installation, gripping the backside of the parent material. These inserts can be installed into single, variable, or multiple thickness materials using ATLAS Series 800 pneumatic tools or an ATLAS spin/pull pneumatic/hydraulic tool.



Prepare properly sized hole in sheet.

Thread insert onto the pull-up stud of the installation tool and insert into the prepared hole. Activate tool and the pull-up stud retracts and bulges the unthreaded portion of the fastener shank against the flat undersurface.

The installation tool stud is removed, leaving the insert secure and ready for the attachment screw.



ATLAS® BLIND THREADED INSERTS

BLIND THREADED INSERTS

TYPE AEL - RIB-WALL LOW-PROFILE HEAD



- Feature a large diameter, low-profile head and knurled shank
- Offers highest all around strength.

TYPE AEK - RIB-WALL MINIMIZED-PROFILE HEAD



- Same as AEL but with a minimized-profile head.
- Allows near-flush installations with no need for special hole preparations.
- Available in steel, stainless steel and Monel®.

Monel is a registered trademark of Specialty Metals Corporation.

TYPE AEH - HALF-HEX SHANK LOW-PROFILE HEAD



- Features a hex body design.
- Improved torque-out resistance.

TYPE AEO - THIN-WALL LOW-PROFILE HEAD



- Features a low-profile head design.
- Allows near-flush installations with no need for special hole preparations.

TYPE AES - BLIND THREADED STUDS



- Provide strong external threads in blind applications.
- Easy to install using spin/spin tooling.
- Optional anti cross-threading feature available.

TYPE AET AND AEW - SWAGING LOW-PROFILE HEAD



- Works in any thickness over .029"/0.76 mm including blind hole.
- High resistance to torque-out.
- Minimal backside protrusion for restricted space applications.

TYPE AEENW - ELASTITE™ NUT WITH WASHER



Provides a vibration dampening attachment point in a variety of applications.

TYPE AE - ATLAS® PLUS+TITE® BLIND THREADED INSERTS



- Designed for superior pullout resistance in plastics and thin sheet metal.
- Internal formed threads are compatible with unified grade 5 or metric class 9.8 screws.
- Shoulder provides self-locating feature.

TYPE AE - ATLAS® MAXTITE® BLIND THREADED INSERTS



- Designed for high load applications.
- Countersunk feature allows fastener to be installed flush with the surface of the sheet.
- Available with rib, key or full hex features for high torque applications.

VALUE-ADDED OPTIONS

- Custom designs
- Nylon locking patch
- Half-square shank inserts
- Wedge head design
- PVC Sealed head
- Anti cross-threading feature

FULL METRIC BLIND THREADED INSERTS

TYPE AEFR - FLAT HEAD ROUND BODY



Flat head design for high load applications.

TYPE AETR - THIN HEAD ROUND BODY



 Allows near-flush installations with no need for special hole preparations.

TYPE AEFK - FLAT HEAD KNURLED ROUND BODY



- · Flat head design for high load applications.
- Knurled body for high torque applications.

TYPE AETK - THIN HEAD KNURLED ROUND BODY



- Knurled body for high torque applications.
- Allows near-flush installations with no need for special hole preparations.

TYPE AEFH - FLAT HEAD SEMI-HEX BODY HEX COUNTERBORE



- Flat head design for high load applications.
- Semi-hex body for improved torque-out resistance.

TYPE AETH - THIN HEAD SEMI-HEX BODY HEX COUNTERBORE



- Semi-hex body for improved torque-out resistance.
- Allows near-flush installations with no need for special hole preparations.

TYPE AEFHH - FLAT HEAD HEX BODY ROUND COUNTERBORE



- Full hex feature for high torque applications.
- Flat head design for high load applications.

TYPE AETHH - THIN HEAD HEX BODY ROUND COUNTERBORE



- Full hex feature for high torque applications.
- Allows near-flush installations with no need for special hole preparations.

TYPE AECR - COUNTERSUNK HEAD ROUND BODY



 Countersunk head allows insert to be installed flush with sheet surface.

TYPE AECK - COUNTERSUNK HEAD KNURLED ROUND BODY



- Countersunk head allows insert to be installed flush with sheet surface.
- Knurled body for high torque applications.

TYPE AETHC - THIN HEAD SEMI-HEX BODY



- Stainless steel insert for superior corrosion resistance.
- Allows near-flush installations with no need for special hole preparations.

AVAILABLE FINISHES

- Cadmium and clear chromate
- Zinc and black chromate
- Zinc and yellow chromate
- Tin/zinc plate
- Tin plate, cadmium and yellow chromate Zinc and clear chromate



ATLAS® BLIND THREADED INSERTS

INSTALLATION TOOLS



Need more information?

An ATLAS catalog with complete fastener and tool specifications is available on our website. On the website you can also access the CAD library where you can find ATLAS standard product drawings and 3D models. For all other inquiries please call 215-766-5987 or toll free 877-682-2505 (USA Only).

All ATLAS® products meet our stringent quality standards. If you require additional industry or other specific quality certifications, special procedures and/or part numbers are required. Please contact your local sales office or representative for further information.

Regulatory compliance information is available in Technical Support section of our website. Specifications subject to change without notice. See our website for the most current version of this bulletin.



North America: Danboro, Pennsylvania USA = E-mail: info@pemnet.com = Tel: +1-215-766-8853 = 800-237-4736 (USA)

Europe: Galway, Ireland = E-mail: europe@pemnet.com = Tel: +353-91-751714 Asia/Pacific: Singapore = E-mail: singapore@pemnet.com = Tel: +65-6-745-0660

Shanghai, China = E-mail: china@pemnet.com = Tel: +86-21-5868-3688

Visit our PEMNET™ Resource Center at www.pemnet.com = Technical support e-mail: techsupport@pemnet.com